

BURARI PUBLIC SCHOOL

a venture with **UNIQUE**



NAME:	•••••
CLASS:	•••••
ROLL NO .	

BURARI PUBLIC SCHOOL

a venture with **UNIQUE**

SUMMER HOLIDAY HOMEWORK (2025-26)

CLASS II

Dear children,

- You matter us most and we All Miss You!
- Stay safe
- Be kind to your family.
- Get creative

Holiday Homework Instructions:

- > Holiday homework must be completed neatly and creatively.
- Marks for holiday homework will be counted as PT 1 marks.
- > Each subject will carry 20 marks for holiday homework.
- > Submit the homework on the first day after the holidays.
- > Maintain good handwriting and presentation throughout.

Summer vacations are at our doorsteps. Holidays are a well deserved opportunity to relax and rewind by indulging in activities that are pleasurable at the same educative. You are going to enjoy your holidays. It's a sincere request to all to complete holiday projects and home assignment on time. Engage yourself whole heartedly as you will learn a lot through it. Practice your hobbies or inculcate new hobbies. Do a lot

of reading it can be newspapers, magazines, books or novels. Watch English news daily in order to equip yourself with the information and facts to be used as content in the writing skills.

Summer Holiday Homework an initiative on our part, to inculcate innovativeness.

Creativity and interest in the tasks assigned to our students. It will not only enable them to recapitulate what was taught but will also help them to connect themselves to the various learning processes. Kindly ensure that your child complete the assignment neatly.

General Instructions

- All the work should be hand-written.
- Original drawings/ illustrations and creative use of material will be appreciated.
- Present your work on A-4 size sheets and put it in an attractive folder with your name and class clearly written at the top.

ENGLISH

- 1. Practice cursive handwriting in your cursive book daily.(From page no. 1 to 100).
- 2. Write and learn any three new words, also make sentences of those words in English 1 home notebook daily.
- 3. Collect pictures of your holiday activities and paste it in your scrap book.

4. Do visit any good place with your family and write 5-6 lines on What you saw there and draw related pictures or cutouts on A3 size sheet.

HINDI

• 00000 00 0000 000 00 000-000 00
0000 000? A30000 00 000 00 0000
•
(0000) 00 00000 0000 00 000000
• A3 0000 00 000 00 00000 0 000000
• 000000 000000 00 000000 00 00000
•

MATHS

(ACTIVITY BASED HOMEWORK)

- Make a chart of Addition with the help of matchsticks.
- 3-D model of shapes (any five shapes)
- Create a fun picture using only shapes in scrapbook .For example: a house with a square base, triangular roof and circle for sun)

(SEARCH BASED HOMEWORK)

- Do research about Indian currency and write 10 lines on it with pictures in scrapbook.
- Paste picture of currency notes.

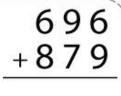
IN HOMEWORK NOTEBOOK

- Learn and write tables 2 to 10
- Learn and write Ordinal numbers 1 to 10
- Learn and write Roman numbers 1 to 50
- Learn and write numbers name 1 to 100

_		Numbers in Words	Mixed: S1
Wri	te each r	number in words.	
1)	22		76
2)	780	Cr PR	- 6
3)	5		
4)	499	§	-
5)	87		7.0
6)	978		
		2	
8)	117	3	
9)	24	<u>u</u>	
			28
11)	1	§ 	
12)	654	9	
13)	38		
14)	9		
15)	76	5	

Write each number in standard form. 1) five thousand, four hundred ninety-six 2) nine thousand, one hundred forty-eight 3) three thousand, seventy-two 4) six thousand, four hundred seventeen 5) one thousand, three hundred sixty-five 6) eight thousand, nine hundred ninety-one 7) seven thousand, six hundred thirty 8) two thousand, nine hundred eighty-three 9) four thousand, seven hundred twenty-six 10) nine thousand, eight hundred fifty-four 11) five thousand, two hundred one 12) one thousand, seven hundred thirty-eight

Three Digit Addition Worksheet



Write the numbers in expanded form.

Example: 253 = 200 + 50 + 3

1) 430 ______ 2) 59 _____

³⁾ 646 ______ ⁴⁾ 183 _____

5) 252 _____ 6) 497 _____

7) 404 ______8) 986 _____

9) 818 ______

11) 512 ______ 12) 174 _____

13) 441 ______

15) 126 ______ 16) 82 _____

17] 990 ________18) 496 ______

Expanded form

1. Write each expansion in the form of numerals.

2. Write the following numbers in expanded form as given in example.

372 = 3 hundreds + 7 tens + 2 ones

524 = hundreds + tens + ones

398 = hundreds + tens + ones

837 = hundreds + tens + ones

148 = hundreds + tens + ones


733 = hundreds + tens + ones



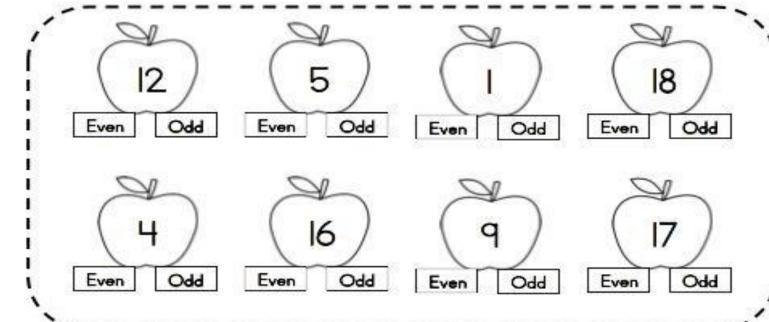
Name____

Evens and Odds

Color the even numbers.



Is it even or odd? Color the answer.



$\underline{\mathbf{E.V.S}}$

(Research Based)

1. Grow a sapling in a pot and observe its growth into a plant. Record video or click picture daily .Paste pictures on a A4 Size sheet that shows the observation of the growth of a plant.

(Activity Based)

- 1. Draw a human body showing different body parts and also label them on the chart paper.
- 2. Make a family tree with picture.

 NOTE- DO THE FOLLOWING WORK IN SCRAPBOOK.

Theory Based

1. Read Ch 3 and Ch 4 underline difficult words. Learn and write down in Homework notebook.

(Learning values the fun-way)

Watch the movie 'THE JUNGLE BOOK' with your parents. Write a review in 6-10 lines and also write down what you learnt from the movie?(In your E.V.S homework notebook)

G.K

1. My Travel Diary (Creative Writing Activity)

Question: Make a small diary on if you could visit any place in the world, where would you go? Why? Draw a picture of the place. Write 3 special things about it.

- 2. Go for a Nature walk with your family. Observe 3 different types of plants and trees. Draw their leaves with their names on a chart paper and write what do they give us?
- 3. Draw the map of India on A3 size sheet. And label all the states of India on the map with different colours.
- 4. Write 10 lines on the places you visited during summer vacation with pictures in your G.k notebook.

MORALMIND

- Make a poster on **Sharing is Caring**.
- Good Deeds Journal
 Maintain a "Good Deeds" diary for a week.
 Use colourful A4 size sheet and Write at least two good thing you did each day (e.g. helping parents, being kind to a friend, feeding animals, sharing toys).

• STORY TIME

Visiting an orphanage can be a deeply enriching experience that not only impacts your lives but also teaches you valuable life lessons. So for learning different lessons you should visit an orphanage.

Visit an orphanage: Share your experience with words and pictures. Use colourful A4 size sheet and Write 5 sentences about what you learned from it.

Draw or paste a picture related to the topic.

• ACTIVITY

Make a **Moral Value Tree** and paste pictures on basic moral values. And write 2 sentences for each.

DRAWING

- * Do Jute impression given on pg 12
- * Do Pencil shavings activity given on pg 25
- * Draw Summer scenery in your Drawing file.

CRAFT ACTIVITY

* Make Pen/pencil stand with ice cream stick by using decorative materials.

COMPUTER

- 1. Learn all work from computer book and notebook.
- 2. On A3 size sheet: Collect the pictures of places where computers are used, from old Magazines and newspapers and paste them in a sheet.
- 3. Activity: "My Favorite Type of Computer"

Draw my favorite type of computer and Write one sentence about your favorite type of computer and why you like it. For example, "I like the laptop because it is easy to carry." (computer notebook)

4. Worksheet: Difference Between Computer and Human & Types of Computers

Name:
Class: 2nd
Date:
1. Fill in the blanks with the correct answers based on the difference between a computer and a human.
 A human can _ (think/feel) and a computer can only _ (follow instructions/process data).
 A computer works with _ (electricity/food), while a human needs _ (electricity/food) to stay active.
• A human can _ (make decisions/follow instructions), but a computer can only _ (make decisions/follow instructions).
 A human has _ (memory/parts) inside their body, while a computer has _ (memory/parts) inside it.
 Humans can _ (learn from mistakes/follow orders), but computers cannot _ (learn from mistakes/follow orders).
• 2. Read the statements below and circle the correct type of

computer.