

BURARI PUBLIC SCHOOL

...a venture with UNIQUE

HOLIDAY HOMEWORK (2025-26)



NAME :	•
CLASS:	•
ROLL NO.:	

BURARI PUBLIC SCHOOL

a venture with **UNIQUE**

SUMMER HOLIDAY HOMEWORK (2025-26)

CLASS I

Dear children,

- You matter us most and we All Miss You!
- Stay safe
- Be kind to your family.
- Get creative

Holiday Homework Instructions:

- > Holiday homework must be completed neatly and creatively.
- Marks for holiday homework will be counted as PT 1 marks.
- > Each subject will carry 20 marks for holiday homework.
- > Submit the homework on the first day after the holidays.
- > Maintain good handwriting and presentation throughout.

Summer vacations are at our doorsteps. Holidays are a well deserved opportunity to relax and rewind by indulging in activities that are pleasurable at the same educative. You are going to enjoy your holidays. It's a sincere request to all to complete holiday projects and home assignment on time. Engage yourself whole heartedly as you will learn a lot through it. Practice your hobbies or inculcate new hobbies. Do a lot of reading can be newspapers, magazines, books or novels. Watch English news daily in order to equip yourself with the information and facts to be used as content in the writing skills.

Summer Holiday Homework is an initiative on our part, to inculcate innovativeness.

Creativity and interest in the tasks assigned to our students. It will not only enable them to recapitulate what was taught but will also help them to connect themselves to the various learning processes. Kindly ensure that your child complete the assignment neatly.

General Instructions

- All the work should be hand-written.
- Original drawings/ illustrations and creative use of material will be appreciated.
- Present your work on A-4 size sheets and put it in an attractive folder with your name and class clearly written at the top.

ENGLISH

Ques1. Do 10 pages of cursive writing in your cursive book properly.(Pg no. 1-10)

Ques2. Read and write any 50 vowel words in your English 1 H.W notebook.

(For ex. 5 words a day)

Ques3. Revise following chapters,

English I

Ch-1 Tommy's five senses

Ch-2 Riley goes to school

Ques4. Read short stories or picture books together and discuss the characters and plot.

Any story book of your choice.

Ques5. Spelling practice: Learn and write any 3 new words daily in English 1 h.w notebook.

Ques6. Write 5 lines on "MY SCHOOL" on an A3 size sheet and decorate it beautifully with your picture.

Ques7. Make a BEAUTFUL chart of Noun: Write names accordingly.

Instructions: Persons in Green, Things in Red, Places in Green, Animals in Blue.

हिंदी

पठन कार्यः

- 1. हिंदी सुरिभ (अभ्यास करें)
 - पाठ- १ अ की मात्रा
 - पाठ- २ आ की मात्रा
 - पाठ- ३ इ की मात्रा

हिंदी व्याकरण (अभ्यास करें)

- पाठ- १ भाषा
- पाठ- २ भाषा के रूप

लेखन कार्यः

- 2. रोज़ का शब्द खेल (केवल अ से छोटी इ मात्रा तक):
 - "हर दिन अपने घर से एक नया आसान शब्द खोजो। उसे अपनी गृहकार्य कॉपी में लिखो और मम्मी-पापा को ज़ोर से पढ़कर सुनाओ। बीस प्यारे शब्दों की अपनी शब्द-बुक बनाओ!"
- 3. हिंदी सुलेख माला की पुस्तक में 15 सेलेकर 25 तक के पेजों को करें |
- 4. मेरा परिचय (5 पंक्तियाँ): अपने परिचय के बारे में 5 लाइन अपनी गृहकार्य कॉपी में लिखो व याद करो।

गतिविधि कार्यः

- 5. हिंदी गिनती की कविता:
 - एक A4 साइज शीट पर गिनती की कविता लिखकर चार्ट बनाएं।
 - कविता में १से१० तक की संख्याओं का उपयोग करें।

- कविता को पढकर संख्याओं का अभ्यास करें।
- 6. मात्राओं का चार्ट (चित्रों के साथ) |
- 7. एक कहानी याद करें (जैसे प्यासा, कौआ या छोटी चिड़िया या खरगोश और कछुआ)। A3 साइज शीट में बनाएँ और उसके नीचे शीर्षक लिखें।

MATHS

(ACTIVITY BASED HOMEWORK)

- Make a chart of Roman numbers with matchsticks (1 to 10)
- Make model of place value.
- Create a fun picture using only shapes. For example: a house with a square base, triangular roof and circle for sun).

(SEARCH BASED HOMEWORK)

• "Who found zero" Find and write 10 lines about the mathematician who found zero and paste his picture in scrapbook.

IN HOMEWORK NOTEBOOK

- Learn and write tables 2 to 10
- Learn and write counting 1 to 100
- Learn and write back counting 100 to 1
- Learn and write numbers name 1 to 50

Name:	Date:	
i idinio	Date.	

Numbers as words (1-20)

Say the number words. Circle the correct number for each word.

Eighteen	18	16	17
Eleven	15	11	8
Sixteen	16	10	6
Three	9	7	3
Seventeen	17	18	15
Nine	6	9	4
Fifteen	19	12	15
Four	4	6	9
Twelve	13	12	17
Six	6	3	7

Name:_____


Score : _____ Date : _____

MATH

SIMPLE ADDITION

Subtraction to 5

Count and subtract.



3

-

1 =



5

_

3 =



4

_

2 =

Count the fingers and subtract the number.



- 2

and a

- 2

=





- 3

 \bigcap

- 2

= [





- 1

- 4

Addition to 10 Missing Addends

Name:

Date:

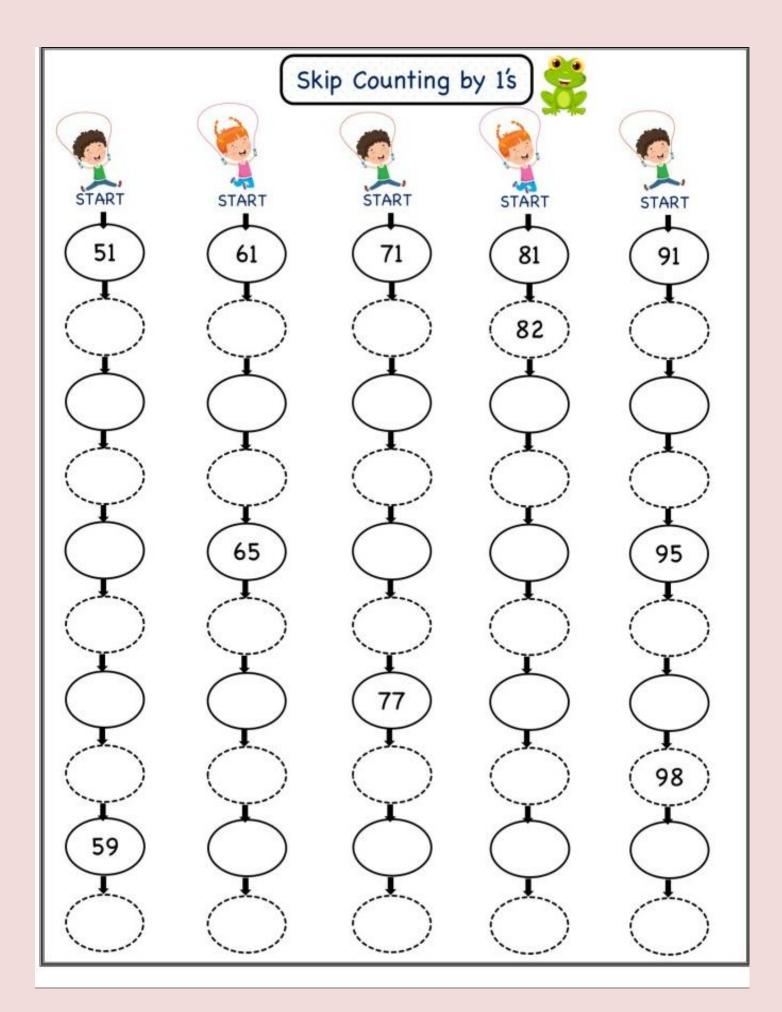
Write in each missing addend to complete the equations below:

$$()$$
 + 3 = 6

$$\bigcirc$$
 + 2 = 10

$$()$$
 + 4 = 4

					18		
COLS	1443	С	omparing	y Number	S Name		
3	Compare the numbers using > , < , or =.						
5	\subset)	12	20	\subset)	20
5	\subset)	4	15	\subset)	18
2	\subset)	16	17	\subset)	13
20	\subset)	3	18	\subset)	12
15	\subset)	15	3	\subset)	16
5	\subset)	8	17	\subset)	10



Name____

Before-Between-After

Directions: Write the number that comes before, between and after each number.

Before

___ 8

17

12

1

20

44

___ 65

Between

1 ___ 3

20 22

8 10

14 16

31 33

19 21

11 ___ 13

After

6___

13___


29___

34___

17___

42___

39__







EVS

- Ques 1. Paste the pictures of different leaves in your scrap file and name it also.
- Ques 2. Make a family tree on an A4 size sheet.
- Ques3. Draw a well labelled diagram of HUMAN BODY on A3 size sheet.
- Ques4. Create a colourful collage of cutouts pictures from magazines and draw pictures of things you like about YOURSELF on A4 size sheet

Ques5. You have to learn the difficult words from Chapter 1(My self), 2 (My body) and 3(My family).

COMPUTER

1) Learn chapter -1 and chapter 2 from book and notebook.

Creative Work:

- 2) Draw the Different Parts of a Computer in a Creative Way! Task:
 - On an A3 size paper, draw the different parts of a computer in a colorful and creative style.
 - Label each part clearly and creatively.
 - You can make it fun by drawing the parts in a cartoon style, for example, giving the screen a happy face, the keyboard colorful keys, etc.
 - Parts to Include: CPU, Monitor, Keyboard, Mouse, Printer, Speakers, etc.
- 3) Write the Names of 10 Natural and 10 Man-made Things (Fun Activity) on Chart paper.

Task:

 Natural Thing 	s:
Write the nan	nes of 10 natural things and draw their pictures. For example —
Sun, Tree, Riv	er.
 Man-made Th 	ings:
Write the nan	nes of 10 man-made things and draw their pictures. For
example — M	Iobile phone, House.
4) Worksheet: Diffe	erent Uses of a Computer (Ch – 2)
Name:	
Class:	
Date:	
1 Match the follow	ving with their uses
	ving with their uses:
Uses of a Compute	
1. Play Games	A. Create pictures and art
2. Watch Movies	B. Send messages to friends
3. Draw Pictures	C. Play fun and educational games
4. Listen to Music	D. Watch videos and movies
5. Chat with Friends	s E. Listen to songs and music
2. Answer These Fu	
 What is your f 	favourite game to play on the computer?
Have you even	r used a computer to make a drawing? What did you draw?
	
How do you u	se a computer to watch movies?
 What other th 	nings would you like to do on the computer?

Project:- Write and paste the names of the following on A3 SIZE SHEET

- i. NATIONAL FLAG
- ii. NATIONAL BIRD
- iii. NATIONAL FLOWER
- Ques 1. Learn these questions and answers.
- 1.Q: Who is the Prime Minister of India?

A: Shri Narendra Modi is the Prime Minister of India.

2. Q: Who is the President of India?

A: Smt. Droupadi Murmu is the President of India.

3. Q: Who is the Home Minister of India?

A: Shri Amit Shah is the Home Minister of India.

4. Q: Who is the Finance Minister of India?

A: Smt. Nirmala Sitharaman is the Finance Minister.

5. Q: Who is the Education Minister of India?

A: Shri Dharmendra Pradhan is the Education Minister.

6. Q: Who is the Defence Minister of India?

A: Shri Rajnath Singh is the Defence Minister.

7. Q: Who is the Health Minister of India?

A: Dr. Mansukh Mandaviya is the Health Minister.

8. Q: Who is the Railway Minister of India?

A: Shri Ashwini Vaishnaw is the Railway Minister.

9. O: Who is the External Affairs Minister of India?

A: Dr. S. Jaishankar is the External Affairs Minister.

10.Q: Who is the Minister of Law and Justice?

A: Shri Arjun Ram Meghwal is the Law and Justice Minister.

Moral Mind

- Ques 1. Make THANK YOU greeting cards for the people you love. Decorate them beautifully and write what you are grateful for in them.
- Ques 2. Learn and write 10 Golden words and use them in your daily life (A4 size sheet).
- Ques 3. Write any 10 Good manners with pictures (A4 size sheet).
- **Ques 4. Make a poster on SAVING MOTHER EARTH.**

DRAWING

- 1. Do Thumb impression given on (pg 12) in junior artist book.
- 2. Do cotton craft given on (pg 22) in the book.
- 3. Draw and colour your SWEET HOME in drawing file.
- 4. Draw a scenery in your drawing file.
- 5. Prepare any wall hanging with waste material or photo frame by the help of craft material.